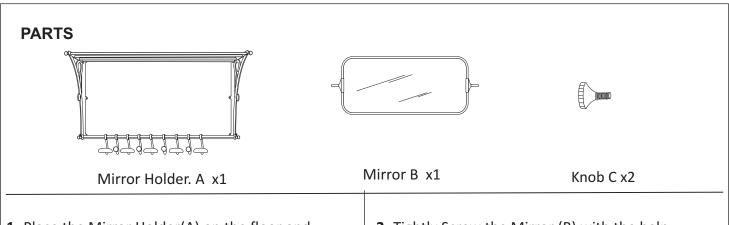
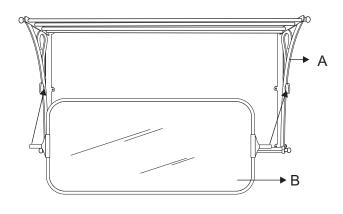


## 101017 COATRACK VARADERO

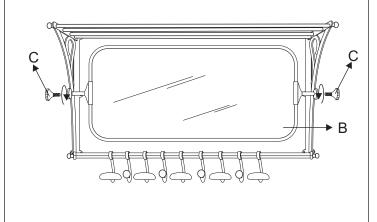
## ASSEMBLY INSTRUCTION



**1-** Place the Mirror Holder(A) on the floor and insert the side bar of Mirror (B) into the ring of Mirror Holder.



**2-** Tightly Screw the Mirror (B) with the help of Knobs (C).



## **FINAL**

The assembly is now complete and can be mounted on the wall with the help of 12 screws D provided in the components.

